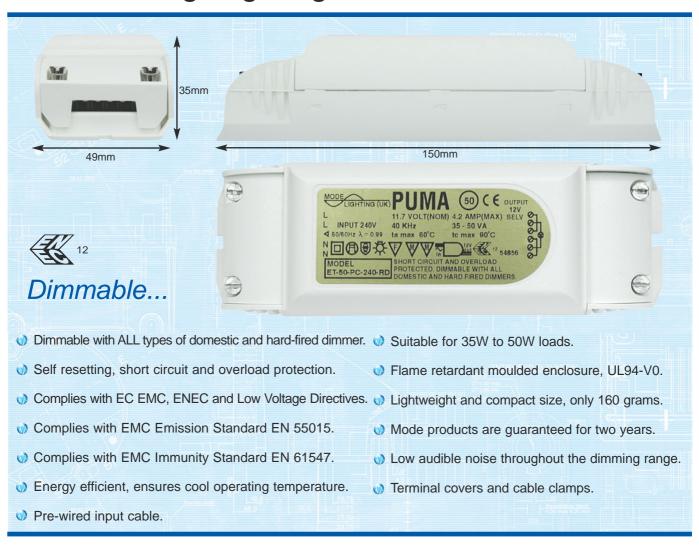


# Electronic Transformer: ET-PC ET-050-PC for low voltage lighting



### TECHNICAL DATA

	VOLTAGE		CURRENT		POWER		FREQUENCY		CONNECTIONS	
PRODUCT	INPUT	OUTPUT	INPUT	OUTPUT	INPUT	OUTPUT	INPUT	OUTPUT	INPUT TERMINALS	OUTPUT CABLE
ET-50-PC-240-RD	220, 230, 240V	11.8V RMS nominal.	0.25 amp max.	4.2 amp max.	0.99	20 to 50 VA	50/60Hz	40 kHz	2xL 2xN	1mm² x 0.3m

PRODUCT	TEMPERATURE			PR	OTECTION	FUSING		
PRODUCT	CASE RISE	AMBIENT	CASE	SHORT CIRCUIT	OVERLOAD	THERMAL	PRIMARY	SECONDARY
ET-50-PC-240-RD	30°C max.	60°C max.	90°C max.	Auto-reset	Auto-reset	Auto-regulating	Fusible PCB link	None Required

PRODUCT	SAFETY	PERFORMANCE	EMC EMISSION	HARMONICS FLUCTUATIONS	EMC IMMUNITY	REGULATION	WEIGHT	EFFICENCY
ET-50-PC-240-RD	EN 61347-2-2	EN 61047	EN 55015	EN 61000-3-2 EN 61000-3-3	EN 61547	Better than 5%	160g	96% (typical)

specify input voltage required.

# INSTALLATION INSTRUCTIONS:-CONNECTION:

# Wire/Track Wire Length Size Method A ab = 1.5m max. 1.5mm². Method B ab = 0.3m max. bc = 1.2m max. 1.5mm². Method C ab = 0.3m max. bc = 1.2m max. 1.5mm².

Installation should be in accordance with the relevant National Wiring Regulations and other applicable Regulations. Compliance to the EC EMC and Low Voltage Directives may be invalidated if not used or installed according to the published specification.

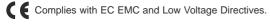
Electronic Transformers operate at high frequencies. The output voltage cannot be measured on a standard voltmeter. The output leads should not be separated by more than 10mm and should be kept to a minimum length to achieve optimum regulation and EMC suppression. Electronic Transformers are not recommended for parallel rod or tensioned wire lighting systems. Observe dimmer manufacturer's recommended load ratings. Electronic Transformers should be located in well ventilated areas and should not be covered or enclosed by insulating materials.

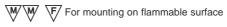
# MODE ELECTRONIC TRANSFORMER RANGE

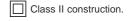
Mode are known throughout the lighting industry for manufacturing a superior range of high frequency Electronic Transformers for use with low voltage lighting. Since 1990, Mode Transformers have been specified by

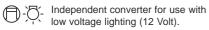
many leading lighting designers and luminaire manufacturers. They require a reliable product which can be dimmed by all types of dimmer and so avoid any compatibility issues. Mode Transformers can be dimmed by leading or trailing edge, commercial (hard fired) or domestic (diac), resistive or inductive dimmer types. The Mode ET-105-C-SD is fitted with a pre-wired boxed potentiometer to allow for localised control.

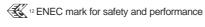














## **COMPANY SUMMARY**

Mode was established in 1970 as an Original Equipment Manufacturer in Hertfordshire, England. Mode designs and manufactures electronic products principally for the lighting industry, initially supplying the discotheque market and more recently expanding into the architectural and cruise ship markets. Mode is a subsidiary of a privately owned Holding Company and has four associated electronic companies who together trade as "The Mode Group".